
Skyline TM MILITIAL CLADDING



Interior Applications

Skyline™ is a large-scale commercial wall cladding product line from Pioneer Millworks that is completely customizable— offering designers, architects, and builders the ability to create unique dynamic accent walls by combining a mix of our different colors, lengths, widths, and milling heights, giving any space a singular look and feel.

Skyline™ offers a unique opportunity to design sophisticated dimensional landscapes with our proprietary color palate that evokes diverse cityscapes from around the world.

- Inspired by dynamic urban landscapes
- Customizable in large scale
- Multidimensional applications
- All Natural low-VOC finish

Oslo

Matera

Berlin

Sapporo


Gotham

Auckland

Ketchikan

Zanzibar

Sao Paulo



Size

Skyline™ comes in a variety of different widths and milling heights that are universally interchangeable.

Widths

7 1/4" 5 1/4" 3 1/4"


2"

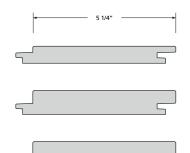
Heights

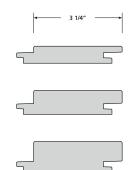
1 1/8" 7/8" 5/8"

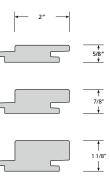
Wood

Available in sustainably harvested hardwood.











CUT AND PASTE SPECIFICATION INTO APPROPRIATE CSI DIVISION

06 42 00—Wood Paneling

MANUFACTURER

Pioneer Millworks East
1180 Commercial Drive
Farmington, NY 14425
Phone: 800-951-9663
Phone: 503-437-9017
Proneer Millworks West
2655 NE Orchard Ave.
McMinnville, OR 97128
Phone: 503-437-9017

MATERIALS

Product Name: Skyline™—Multidimensional Cladding

Species/Description: Paint Grade Hardwood **Source:** Sustainably Harvested Forests

Color: Available prefinished in standard colors

Grade: Select Dimensions: Solid

> TH—5/8", 7/8", 1-1/8" WD—2", 3-1/4", 5-1/4", 7-1/4" LG—Random, Interior- 6'-12'

Milling: Custom Skyline Profiles

Finish: Interior - solid color, matte, low-VOC poly 2 coats on face.

FSC Claim: FSC Mix

ADDITIONAL INFORMATION

Heartwood: No restriction **Grain**: No restriction

Knots: Infrequent pin knots up to 3/8" in diameter may be present

Texture: Interior - Sanded Smooth

Voids: None allowed.

Checks: Minimal surface checking may be present.

Moisture Content: Interior: 6-9%

LEED INFORMATION

MRc1: Building Life-cycle Impact Reduction.

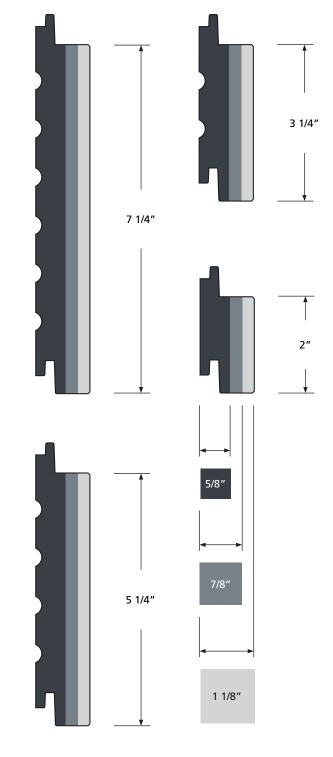
MRc2: EPD Certification Available.

MRc3: FSC Mix

RECOMMENDED OVERAGE

10–15% additional material for on-site trimming and installation factors.

*Complex patterns, designs and color combonations may require more material than standard coverage











Information is deemed reliable but subject to change. All photos for representation only. Additional information available at our website or call our wood design experts.